5 – Examples

5-1 Specific CP option generation methods: The waste box

This example shows the results obtained by adapting one of the methods recommended in chapter 5.7.3 "Tricks for CP option generation" of the textbook. In this particular case, the waste box of a company which manufactures special kitchen benches was analysed. Based on the collected information, a material flow analysis was carried out.



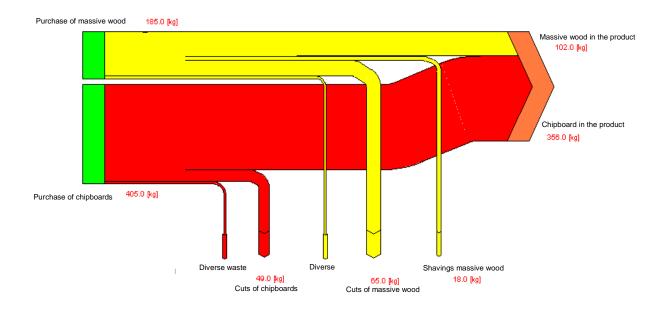
The waste of a specific product – a corner seat – was collected over a certain period of time (one week).



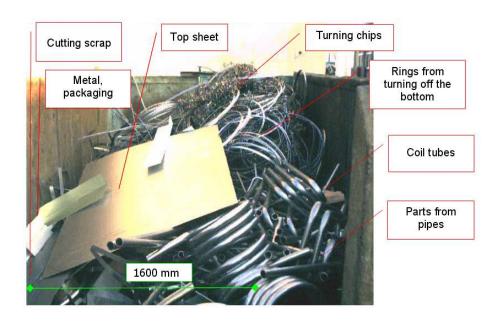
All the employees helped to collect the waste in a special waste box.



Based on the collection of the material in the waste box the following material flow analysis was drawn up:



The same procedure was carried out in a metal processing company. The picture below shows the analysis of the waste box.

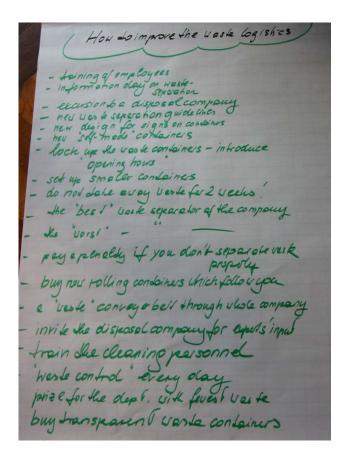


5-2 Brainstorming on a specific topic: How to improve the waste management in our company?

As already explained in the textbook of volume 5, a brainstorming session is ideal for problems which are not too complex. During the session the following four principles should be observed:

- Any kind of criticism is strictly forbidden!
- There are no limits to imagination.
- Quantity comes before quality.
- Take up the ideas of others and develop them.

Each group works on its own flipchart and chooses a moderator and a person who notes all the ideas. The time frame for a brainstorming session should not exceed 15 minutes. The below picture shows a list of ideas that the participants generated during the brainstorming session.



During the second stage of the brainstorming session, and always after a short break, the groups **evaluate the feasibility** of each idea as shown in the picture below.

How to improve the waste logistics Entert of realizable
Erdent of realisability
- taining of employees
- Information clay on waster
- excussion to a disposal company 2
- new design for signs on convaints 2
The say made comments
- lock up the waste containers - introduce 2
- set up smaller containes 3
- do not dake every verte for 2 vects 3
_ the "best" work separator of the company 1
- the "best" work separator of the company 1 - the "vorst" - " 4 (not motivaly)
- severenely if you don't seperate verk 3
property
- buy now tolling condoines which follow you 4
- e "veste" convey o bell through whole company 4
- invite the disposal company for appels input 1
- train du cleaning personne 1-2
- words control every day
parize for the dept. With fever weste
- buy transparent varie containers 3

Through this approach valuable ideas to improve the waste management in the company were generated, evaluated and categorized.